

DATE:

CHECKED:

HBP-0550-4-3 BLOWER PURGE DESICCANT AIR DRYER

GENERAL ARRANGEMENT

SHEET: 1 OF 2

DRAWING NO. AT20-1363 OTHERWISE SPECIFIED:

TOLERANCES UNLESS

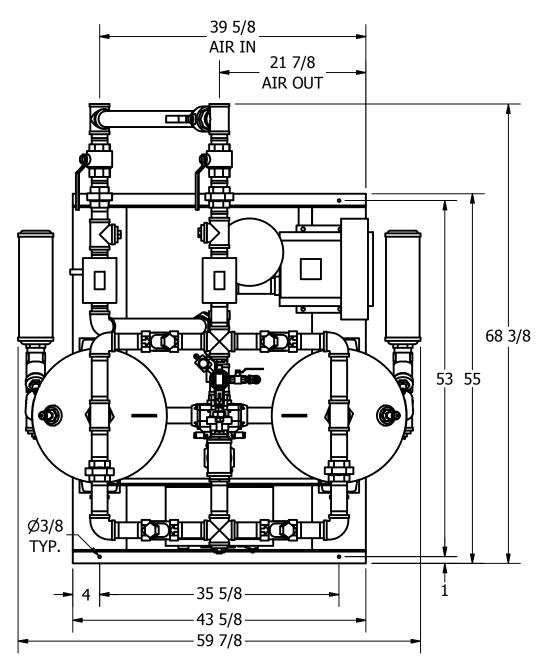
FRACTIONS =± 1/4 " ANGLES = \pm 3°

> INCHES = \pm 1/2 " FINISH = 250

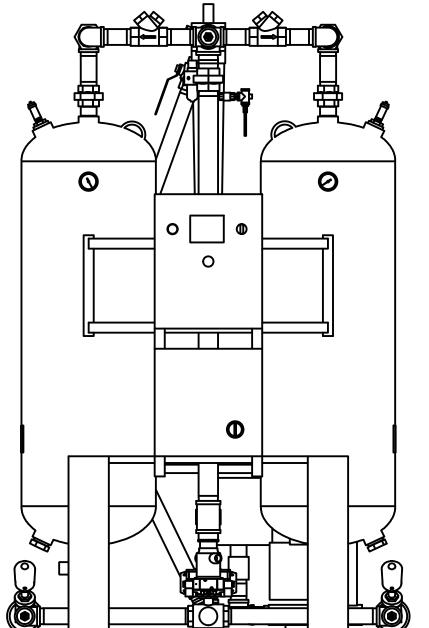
THE SPECIFICATIONS AND DRAWINGS DISCLOSED HEREIN ARE THE SOLE PROPERTY OF ALTEC AIR, AND SHALL NOT BE COPIED OR USED AS THE BASIS FOR SALE OR MANUFACTURE WITHOUT EXPRESS WRITTEN PERMISSION.

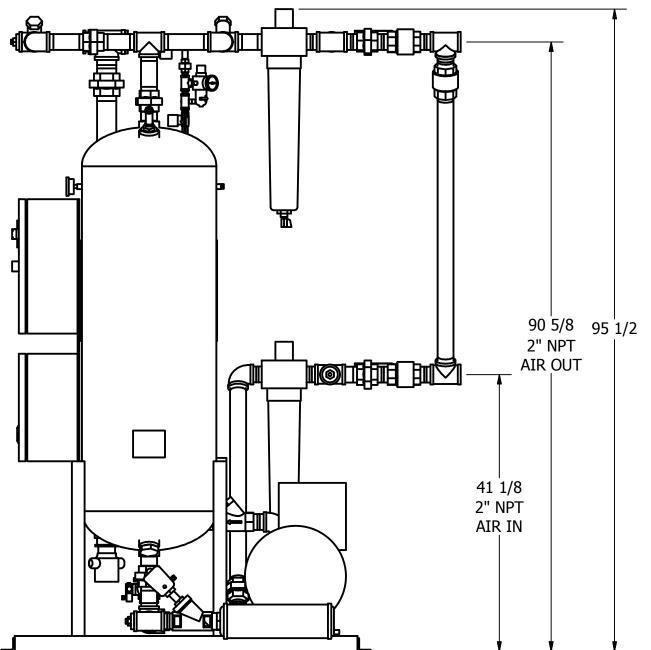
REVISION LOG

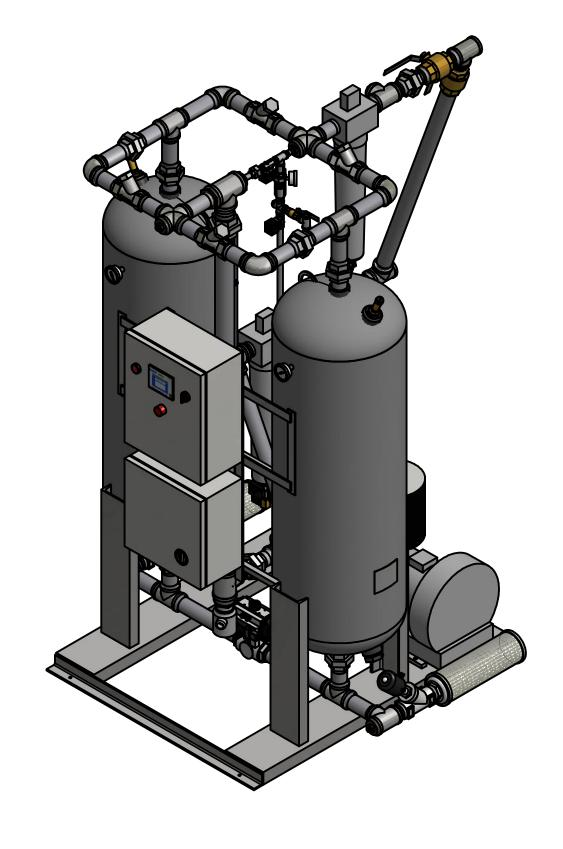
DESCRIPTION APPROVED REV. ECO. DATE Α



SCALE: N/A







PRELIMINARY



DATE:

CHECKED:

SCALE: N/A

HBP-0550-4-3 BLOWER PURGE DESICCANT AIR DRYER GENERAL ARRANGEMENT

DRAWING NO. AT20-1363

SHEET: 2 OF 2

REV.

TOLERANCES UNLESS OTHERWISE SPECIFIED:

FRACTIONS = \pm 1/4 "
ANGLES = \pm 3°

INCHES = \pm 1/2 " FINISH = 250 THE SPECIFICATIONS AND DRAWINGS DISCLOSED HEREIN ARE THE SOLE PROPERTY OF ALTEC AIR, AND SHALL NOT BE COPIED OR USED AS THE BASIS FOR SALE OR MANUFACTURE WITHOUT EXPRESS WRITTEN PERMISSION.

REVISION LOG

REV. ECO. DESCRIPTION DATE APPROVED

19 15 18	

PARTS LIST		
[TEM	QTY	DESCRIPTION
1	2	CHECK VALVE, PURGE
2	1	SOLENOID, REPRESS
3	2	CHECK VALVE, OUTLET
4	1	SOLENOID, 2%
5	1	PARTICULATE AFTER-FILTER
6	2	RELIEF VALVE, TANK
7	1	DEW POINT MONITOR (OPTIONAL)
8	1	PRESSURE REGULATOR, CONTROL
9	1	PRESSURE GAUGE, CONTROL
10	2	PRESSURE GAUGE, TANK
11	1	12 KW HEATER
12	1	3 WAY BALL VALVE, INLET
13	1	COALESCER PRE-FILTER
14	1	TIMED DRAIN
15	2	ANGLE BODY VALVE, EXHAUST
16	2	MUFFLER, EXHAUST
17	1	3 HP BLOWER
18	1	FILTER, BLOWER
19	1	CHECK VALVE, BLOWER
20	3	MANUAL BALL VALVE, BYPASS
21	820 LBS	DESICCANT

PRELIMINARY